



I'm delighted to offer our latest catalogue for your consideration.

The following pages offer you an insight into just how Visual Communication can enrich your organisation. From visual writing boards in ceramic or glass to planning boards and pinnable surfaces, they're all designed to make your work, education or meeting space empowered.

When you write your thoughts onto a board or pin them up ... it's transforming.

You'll be in good company...every billion dollar company began as an idea & writing boards were there at every step of their development & success.



# **IMAGINE • COLLABORATE • CREATE**

VISIONCHART offers the widest range of off the shelf and Made To Order (MTO) products in Australasia. All of our products are available nationally and internationally through the exclusive support offered by our partners and distributors.

Here's to transforming good ideas to an amazing reality.



#### Contact us

Free Call: 1800 067 278 NSW: 48 Bentley St, Wetherill Park 2164

Free Fax: 1800 830 469 QLD: Units 1-2, 36 Deakin St, Brendale 4500

VIC: Unit 11, 35 Lusher Rd, Croydon 3136

WA: 5 Bradford St. Kewdale 6105

Enquiries: sales@visionchart.com.au NZ: 423 East Tamaki Rd, East Tamaki, Auckland

Web: www.visionchart.com.au Asia: 100 Tras St, #16-01 Singapore 079027

Wholesalers: SA: available through SATEX Distributors

WA: available through WA Stationers

# **Contents**

Category	Page
Whiteboards	4 - 11
Glassboards	12 - 15
Mobile Whiteboards	16 - 19
Whiteboard Planners and Flipcharts	20 - 23
Easels & Conference	24
Cabinets & Blackboards	
Whiteboard Accessories	26 - 27
Communication and Privacy Screens	28 - 30
Height Adjustable	31 - 33
Pinboards	34 - 40
Audio Visual	41 - 45
Notice Cases and Snap Frames	46 - 49
Hospitality	50 - 55
Installation Form and Terms	56 - 57

# Symbol Key



Made to Order



Magnetic Receptive



Dry wipe Surface



Pinnable Surface



Velcro Receptive



Reversible Surface



Height Adjustable



Duration of Guarantee

#### How to Select a Whiteboard



At VISIONCHART we offer an extensive range of writing surfaces for various applications from small offices to large corporate and educational facilities. There is a difference!

Choosing the correct surface is important to fulfil your customers expectations.

Porcelain (or vitreous enamel) surfaces are a white ceramic glass fused onto a steel substrate under extremely high temperatures. This offers a highly scratch resistant surface suitable for heavy writing uses.

Projection Porcelain is different again—with the surface embedded with mica crystals to increase the gain for better viewing with projectors. It is a matte surface so erasing is wet rather than dry wipe.

Painted steel surfaces are comprised of multiple layers of painted steel with a white top coat baked under moderate oven temperatures. The surface can be scratched and is suitable for all moderate use applications.

Glass writing surfaces are made from a tempering process that makes them up to 8 times stronger than standard glass. The glass cannot be cut after tempering. If broken, the glass shatters into small harmless pieces. The surface is extremely stain resistant.

Hard laminates are offered as whiteboards now. Such surfaces in the past were generally offered as doors or benchtops. They have a plastic resin surface and the quality of erasing is very dependent on the quality and quantity of the resin layers applied.

	PORCELAIN	PROJ. PORCELAIN	GLASS	PAINTED	LAMINATE
Surface	Vitreous Enamel	Vitreous Enamel	Tempered	Painted	Resin
Dry Erase	Yes	No	Yes	Yes	Yes
Magnetic	Yes	Yes	Yes	Yes	Yes/No
Use	Heavy	Frequent	Heavy	Frequent	Normal
Hardness	7-8	7-8	6-7	4	1-4
Warranty	25 Years	25 Years	Lifetime	8 Years	1-7 Years

#### **CARE AND MAINTENANCE**

All surfaces need to be cleaned on a regular basis. Ensure you use the correct dry erase marker rather than a permanent pen. Ensure that your eraser is clean. Our Magic Wipe cleaning cloth is an excellent environment friendly solution capable of removing difficult marks. If you have permanent writing or stubborn stains you can 'write over' them with a dry erase marker which will help to remove. Ghosting is the feint remains of writing and is not evidence of a faulty surface. Alcohol based

cleaning fluids can be used for stubborn stains. Do not use abrasive cleaners. Leaving whiteboard marks on the surface for longer than 24 hours is not recommended as the longer they're left, the more difficult to erase because of various external effects from UV lights to air conditioning. Projection Porcelain is for 80% projection and 20% writing. Wet wipe of writing is recommended immediately after the presentation. Glass and Porcelain offer the best cleaning results.

# **Communicate Magnetic Whiteboards** - See the price online









Excellent hardwearing magnetic surface for general use applications. For use with drywipe pens. Can be mounted landscape or portrait. Aluminium frame, concealed corner mounting supplied with pen tray and fixings. Surface guaranteed for 8 years.

- 4 free coloured magnets with every board
- Ideal for all lighter to medium whiteboard writing users



Code	Description	Size (mm)
VB6045	Communicate Magnetic Whiteboard	600 x 450
VB9060	Communicate Magnetic Whiteboard	900 x 600
VB9090	Communicate Magnetic Whiteboard	900 x 900
VB1290	Communicate Magnetic Whiteboard	1200 x 900
VB1212	Communicate Magnetic Whiteboard	1200 x 1200
VB1590	Communicate Magnetic Whiteboard	1500 x 900
VB1512	Communicate Magnetic Whiteboard	1500 x 1200
VB1890	Communicate Magnetic Whiteboard	1800 x 900
VB1812	Communicate Magnetic Whiteboard	1800 x 1200
VB2112	Communicate Magnetic Whiteboard	2100 x 1200
VB2412	Communicate Magnetic Whiteboard	2400 x 1200
VB3012	Communicate Magnetic Whiteboard	3000 x 1200

#### **Porcelain Whiteboards**









Porcelain surface (or vitreous enamel) whiteboards are ideal for heavy duty use such as schools, higher education, conference centres and medical facilities. Concealed wall fittings. Long Life 25 year guarantee.

- Magnetic Surface
- Full length aluminium pentray
- Standard aluminium frame with galvanised steel sheet backing



Note 3000x1200 sizes and over may incur a separate delivery/pallet charge depending on delivery address.

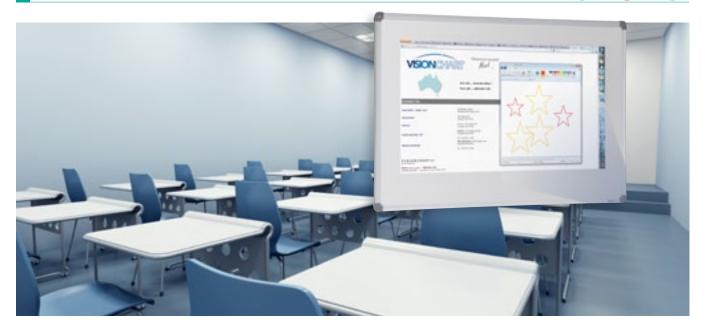
Code	Description	Size (mm)
PB9060	Porcelain Whiteboard	900 x 600
PB9090	Porcelain Whiteboard	900 x 900
PB1260	Porcelain Whiteboard	1200 x 600
PB1290	Porcelain Whiteboard	1200 x 900
PB1212	Porcelain Whiteboard	1200 x 1200
PB1590	Porcelain Whiteboard	1500 x 900
PB1512	Porcelain Whiteboard	1500 x 1200
PB1890	Porcelain Whiteboard	1800 x 900
PB1812	Porcelain Whiteboard	1800 x 1200
PB2112	Porcelain Whiteboard	2100 x 1200
PB2412	Porcelain Whiteboard	2400 x 1200
PB3012	Porcelain Whiteboard	3000 x 1200
PB3612	Porcelain Whiteboard	3600 x 1200

# **Projection Porcelain Whiteboards**









A whiteboard and projection screen in one. 60% less glare reflection than our standard porcelain whiteboards. Recommended if your needs are 80% projection and 20% writing.

- Low glare matt surface .. and erasable !
- Standard aluminium frame with galvanised steel backing sheet.
- Ideal for Interactive PROJECTORS
- A fixed solid projection screen that also allows you to write on!

Code	Description	Size (mm)
MBP5-P	Projection Porcelain	1200 x 1200
MBP7-P	Projection Porcelain	1500 x 1200
MBP9-P	Projection Porcelain	1800 x 1200
MBP10-P	Projection Porcelain	2000 x 1200
MBP11-P	Projection Porcelain	2400 x 1200
MBP12-P	Projection Porcelain	3000 x 1200

NOTE: For best results we recommend cleaning with our MAGIC WIPE - wet wipe NOTE: Made to order lead times apply

# **Projection Edge Whiteboards**







For a slim and sophisticated look the Visionchart Edge is what you need. The Visionchart LX8000 L frame provides a frameless appearance that complements any modern décor.

Reverse mounted aluminium batten fixing supplied. No visible hooks.

80% Projection - 20% Writting

Code	Description	Size (mm)
LX8-1512-P	Projection Edge LX8000	1500 x 1190
LX8-1812-P	Projection Edge LX8000	1800 x 1190
LX8-2012-P	Projection Edge LX8000	2000 x 1190
LX8-2412-P	Projection Edge LX8000	2400 x 1190
LX8-3012-P	Projection Edge LX8000	3000 x 1190

NOTE: For best results we recommend cleaning with our MAGIC WIPE - wet wipe







#### **Gemini - Reversible Whiteboard and Pinboard**







Excellent hardwearing magnetic surface for general use applications. For use with drywipe pens. Can be mounted landscape or portrait. Aluminium frame, concealed corner mounting supplied with pen tray and fixings. Surface guaranteed for 5 years.

- Value for money enviro sustainable whiteboard/pinboard.
- Fully reversible frame looks the same from both sides!
- Pinboard is made from Bioboard 100% environment friendly.
- Frame face is 22mm .. with a depth from the wall of 12mm.

Code	Description	Size (mm)
VB0001	Gemini - Reversible Whiteboard & Pinboard	900 x 600
VB0002	Gemini - Reversible Whiteboard & Pinboard	1200 x 900
VB0003	Gemini - Reversible Whiteboard & Pinboard	1500 x 900











# **Combi Whiteboard and Corkboard**

Singled sided 1/2 magnetic whiteboard, 1/2 cork board. Practical and versatile great for staff rooms, and notice areas

- Stylish aluminium frame with concealed fixings.
- · Magnets supplied.

Code	Description	Size (mm)
VCB9060	Combi Whiteboard and Corkboard	900 x 600
VCB1290	Combi Whiteboard and Corkboard	1200 x 900








#### Whiteboard on a Roll

The clever and easy way to upgrade tired old writing surfaces ... or create exciting new communication areas. Simple peel and stick.

Simple installation compared to painting a wall with whiteboard paint. Sold by the roll or by the metre.

Code	Description	Size (mm)
BF-210WBK/122	Whiteboard on a Roll Gloss	1220mm x 50m
BF-210WBK/152	Whiteboard on a Roll Gloss	1520mm x 50m
BF-150WBK/122	Whiteboard on a Roll Matte	1220mm x 50m
BF-150WBK/152	Whiteboard on a Roll Matte	1520mm x 30m
BF-105C	Whiteboard on a Roll Clear Matte	1220mm x 50m
BF-203C	Whiteboard on a Roll Clear Gloss	1220mm x 50m

 $\ensuremath{\mathsf{NOTE}}$  : For best results we recommend cleaning with our MAGIC WIPE - wet wipe



# **EDGE LX7000 Architectural Framed Writing Surface**









#### **Magnetic Steel Surface and Aluminium Frame**



Specifically created for the architectural and commercial designer market. The Visionchart EDGE LX7000 frame provides a stylish ultra slim frame for communication boards that enhances any modern office or workspace.

Satin silver edgeless frame with rear mounting split brackets completely hide all fixtures from the board face providing a totally clean and visually appealing look.

12 standard sizes available however panels can be any size up to 3000 x 1200mm. Our low profile 3mm edge boards can be mounted side by side, virtually seamlessly to create a communication wall.

Whiteboard panels can be matched with any notice board or material panel required also using the EDGE LX7000 slim frame to fully integrate with your office décor.

Code	Description	Size (mm)
LX7-9060-M	EDGE LX7000 Architectural Writing Surface	900 x 600
LX7-9090-M	EDGE LX7000 Architectural Writing Surface	900 x 900
LX7-1290-M	EDGE LX7000 Architectural Writing Surface	1200 x 900
LX7-1212-M	EDGE LX7000 Architectural Writing Surface	1200 x 1200
LX7-1590-M	EDGE LX7000 Architectural Writing Surface	1500 x 900
LX7-1512-M	EDGE LX7000 Architectural Writing Surface	1500 x 1200
LX7-1890-M	EDGE LX7000 Architectural Writing Surface	1800 x 900
LX7-1812-M	EDGE LX7000 Architectural Writing Surface	1800 x 1200
LX7-2012-M	EDGE LX7000 Architectural Writing Surface	2000 x 1200
LX7-2112-M	EDGE LX7000 Architectural Writing Surface	2100 x 1200
LX7-2412-M	EDGE LX7000 Architectural Writing Surface	2400 x 1200
LX7-3012-M	EDGE LX7000 Architectural Writing Surface	3000 x 1200

NOTE: Made to order lead times apply

# 20.7mm



#### **Magnetic Pen Tray**

Code	Description
VRD1890-PL	Magnetic Pen Tray White - 600mm removable



# EDGE LX7000 Architectural Framed Writing Surface









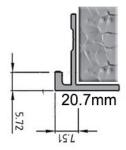
#### Magnetic Steel Surface Aluminium Frame Powder Coated – Pearl White or Black



The LX7000 EDGE aluminium frame can be powder coated in most colours to further enhance its slim frame line appeal with customer requirements. The coloured EDGE frame creates contrast - focal point aiding communication whilst blending with décor.

Code	Description	Size (mm)
LX7-9060-MC	EDGE LX7000 Powder Coated Frame	900 x 600
LX7-9090-MC	EDGE LX7000 Powder Coated Frame	900 x 900
LX7-1290-MC	EDGE LX7000 Powder Coated Frame	1200 x 900
LX7-1212-MC	EDGE LX7000 Powder Coated Frame	1200 x 1200
LX7-1590-MC	EDGE LX7000 Powder Coated Frame	1500 x 900
LX7-1512-MC	EDGE LX7000 Powder Coated Frame	1500 x 1200
LX7-1890-MC	EDGE LX7000 Powder Coated Frame	1800 x 900
LX7-1812-MC	EDGE LX7000 Powder Coated Frame	1800 x 1200
LX7-2012-MC	EDGE LX7000 Powder Coated Frame	2000 x 1200
LX7-2112-MC	EDGE LX7000 Powder Coated Frame	2100 x 1200
LX7-2412-MC	EDGE LX7000 Powder Coated Frame	2400 x 1200
LX7-3012-MC	EDGE LX7000 Powder Coated Frame	3000 x 1200

NOTE: Made to order lead times apply





# **Magnetic Pen Tray**

Code	Description
VRD1890-PL	Magnetic Pen Tray White - 600mm removable



# **EDGE LX8000 Architectural Framed Porcelain Writing Surface**







#### **Magnetic Porcelain Surface and Aluminium Frame**



When quality and style count the Visionchart Edge LX-8000 Porcelain board is the industry leading standard. The frame is aesthetically designed to be minimalist. A 4mm lip in the aluminium profile covers and protects the cut edge of the porcelain board surface.

Designed to be installed with no visible fixings. A Communication wall can be created with unlimited board modules but joined side by side. Maximum module is  $3000 \times 1190 \text{mm}$  (height could vary between 1190 mm to 1195 mm)

For a more seamless look we recommend white powder-coated frames.

The Porcelain (Vitreous Enamel) surface provides the best performance writing surface being scratch and stain resistant and comes with a 25 year life time guarantee.

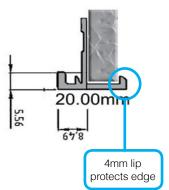
Recommended for high use situations.

Code	Description	Size (mm)
LX8-9060	EDGE LX8000 Porcelain Writing Surface	900 x 600
LX8-9090	EDGE LX8000 Porcelain Writing Surface	900 x 900
LX8-1290	EDGE LX8000 Porcelain Writing Surface	1200 x 900
LX8-1212	EDGE LX8000 Porcelain Writing Surface	1200 x 1190
LX8-1590	EDGE LX8000 Porcelain Writing Surface	1500 x 900
LX8-1512	EDGE LX8000 Porcelain Writing Surface	1500 x 1190
LX8-1890	EDGE LX8000 Porcelain Writing Surface	1800 x 900
LX8-1812	EDGE LX8000 Porcelain Writing Surface	1800 x 1190
LX8-2012	EDGE LX8000 Porcelain Writing Surface	2000 x 1190
LX8-2112	EDGE LX8000 Porcelain Writing Surface	2100 x 1190
LX8-2412	EDGE LX8000 Porcelain Writing Surface	2400 x 1190
LX8-3012	EDGE LX8000 Porcelain Writing Surface	3000 x 1190

NOTE: Made to order lead times apply - some

# **Magnetic Pen Tray**

Code	Description
VRD1890-PL	Magnetic Pen Tray White - 600mm removable





# **EDGE LX8000 Architectural Framed Porcelain Writing Surface**







#### Magnetic Porcelain Surface Aluminium Frame Powder Coated - Pearl White or Black



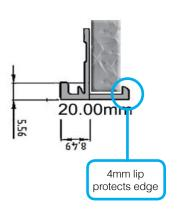
#### Don't just paint the wall, create an inspiration space where ideas can come to life.

The LX8000 EDGE aluminium frame can be powder coated in most colours to further enhance its slim frame line appeal with customer requirements. The coloured EDGE frame creates contrast - focal point aiding communication whilst blending with décor.

Custom sizes & colour made to order

Code	Description	Size (mm)
LX8-9060-C	EDGE LX8000 Porcelain Powder Coated Frame	900 x 600
LX8-9090-C	EDGE LX8000 Porcelain Powder Coated Frame	900 x 900
LX8-1290-C	EDGE LX8000 Porcelain Powder Coated Frame	1200 x 900
LX8-1212-C	EDGE LX8000 Porcelain Powder Coated Frame	1200 x 1190
LX8-1590-C	EDGE LX8000 Porcelain Powder Coated Frame	1500 x 900
LX8-1512-C	EDGE LX8000 Porcelain Powder Coated Frame	1500 x 1190
LX8-1890-C	EDGE LX8000 Porcelain Powder Coated Frame	1800 x 900
LX8-1812-C	EDGE LX8000 Porcelain Powder Coated Frame	1800 x 1190
LX8-2012-C	EDGE LX8000 Porcelain Powder Coated Frame	2000 x 1190
LX8-2112-C	EDGE LX8000 Porcelain Powder Coated Frame	2100 x 1190
LX8-2412-C	EDGE LX8000 Porcelain Powder Coated Frame	2400 x 1190
LX8-3012-C	EDGE LX8000 Porcelain Powder Coated Frame	3000 x 1190





# **Lumiere Magnetic Glass**







Designed to blend seamlessly with any décor, the eco friendly brilliant white and ultra clear glass boards simply communicate, naturally. Visionchart 'Starphire' glass.

**CONTEMPORARY** – alternative to traditional whiteboards highlighted by the translucency and elegance of premium glass.

QUALITY - toughened safety glass, non-porous surface will not ghost or stain and works with standard dry-erase markers.

FRAMELESS – tempered glass is borderless to create clean lines, uncluttered and ultra modern appearance.

**CHROME FIXTURES** - float the board 20mm off the wall

**STARPHIRE GLASS** - is completely clear as most of the iron oxides have been removed - helps eliminate colour distortion.





Glassboards (a registered brand name of Visionchart Pty Ltd)

#### **MAGNETIC GLASSBOARD - WHITE**

Code	Size (mm)
VGB9060	900 x 600
VGB1260	1200 x 600
VGB1290	1200 x 900
VGB1590	1500 x 900
VGB1512	1500 x 1200
VGB1812	1800 x 1200
VGB2112	2100 x 1200
VGB2412	2400 x 1200

#### **MAGNETIC GLASSBOARD - BLACK**

Code	Size (mm)
VGB1260-B	1200 x 600
VGB1812-B	1800 x 1200

• Free pack of fluro markers with each BLACK magnetic glassboard

#### **FEATURES:**

- Toughened 4mm Safety glass
- Polished edge
- Rounded corners
- Magnetic surface
- Includes clear acrylic pen tray
- Lifetime warranty on erasing surface
- Installation Service available



# Clarion Magnetic Glassboard







- White glassboard supplied with Magnetic Eraser and Marker
- Black glassboard requires FLURO markers / eraser sold separately
- Both colours supplied with wall fittings.
- Perspex penshelf is optional on both.

Code	Description / Size (mm)
VGC9060-W	Magnetic Glassboard 900x600mm WHITE
VGC9060-B	Magnetic Glassboard 900x600mm BLACK
EBBP	Fluoro markers for glassboard (pk 4)



# **Glassboard Pen Tray - Perspex**

Code	Description	
GBTRAY-PLASTIC	Clear perspex pen tray - 500mm	



# **EDGE LX9000 Architectural Framed Magnetic Glassboard**







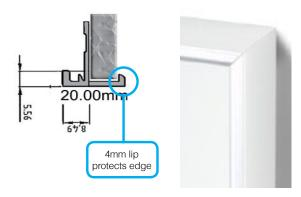
#### **Magnetic Glass Surface**



The Edge LX9000 slim frame Magnetic Glassboard provides a completely modern and sleek look to the office. With no holes in the glass and totally hidden fixtures the board is secured with reversible split batten system, allowing the board to be easily removed at any time.

- Boards can be mounted as specified either vertical or horizontal
- Glass is magnetic and goes right to the edge of the frame
- LX9000 frame comes in satin silver or white as standard Powder coated frames are available on request.
- Glass projection board is ideal for boardrooms and meeting rooms

Code	Description	Size (mm)
LX9-1290	EDGE LX9000 Glassboard Architectural	1200 x 900
LX9-1812	EDGE LX9000 Glassboard Architectural	1800 x 1200





# **Designer Colour & Custom Printed Standard Glassboards**









# Non-Magnetic Glassboards are available in your choice of Deluxe designer colours

Highly suitable for meeting rooms, board rooms, restaurants, clubs and homes

6mm toughened glass with polished edges and rounded corners.

#### FITTINGS are supplied!

Sizes up to 1500x900mm have 4 holes and are supplied with 4 fittings.

Sizes 1500x1200mm or more have 6 holes with 6 fittings.

NOTE: Made to order lead times apply

Code	Description	Size (mm)
GB02	Standard safety toughened coloured glassboard	900 x 600
GB03	Standard safety toughened coloured glassboard	900 x 900
GB04	Standard safety toughened coloured glassboard	900 x 1200
GB05	Standard safety toughened coloured glassboard	1200 x 1200
GB06	Standard safety toughened coloured glassboard	900 x 1500
GB07	Standard safety toughened coloured glassboard	1200 x 1500
GB08	Standard safety toughened coloured glassboard	900 x 1800
GB09	Standard safety toughened coloured glassboard	1200 x 1800
GB10	Standard safety toughened coloured glassboard	1200 x 2000
GB11	Standard safety toughened coloured glassboard	1200 x 2400

# **Designer Colour & Custom Printed Starphire Glassboards**









Extremely accurate colour matching where necessary.

Standard glass has a slight green tinge (iron oxides) to it.

This slightly affects the colour particularly with plain white.

We recommend Starphire when colours must match

- Other sizes are available, please call us
- Freight charges apply due to the sensitive nature of glass
- Made to Order items are non-returnable

NOTE: Made to order lead times apply

NOTE: Made to order lead times apply  Glassboards (a registered brand name of Visionchart Pty Ltd	)

Code	Description	Size (mm)
GB02S	STARPHIRE safety toughened clear glassboard	900 x 600
GB03S	STARPHIRE safety toughened clear glassboard	900 x 900
GB04S	STARPHIRE safety toughened clear glassboard	900 x 1200
GB05S	STARPHIRE safety toughened clear glassboard	1200 x 1200
GB06S	STARPHIRE safety toughened clear glassboard	900 x 1500
GB07S	STARPHIRE safety toughened clear glassboard	1200 x 1500
GB08S	STARPHIRE safety toughened clear glassboard	900 x 1800
GB09S	STARPHIRE safety toughened clear glassboard	1200 x 1800
GB10S	STARPHIRE safety toughened clear glassboard	1200 x 2000
GB11S	STARPHIRE safety toughened clear glassboard	1200 x 2400

# **NEXT Mobile Magnetic Glass**





Versatility & Style - Glassboard/Pinboard/Screen



Size 1790mm high x 1000mm wide - Magnetic Glass panel 1100x1000mm

- Glass surface is guaranteed stain free
- Chrome plate legs and aluminium frame with 90mm Locking castors
- Recycled PET pinboard panel (Dark Charcoal) (1/3 Front panel, Full size reverse panel)

Code	Description	Size (mm)
VFS800	'Next' Mobile Magnetic Glass	1790 x 1000

Glassboards (a registered brand name of Visionchart Pty Ltd)



# **ASPIRE Vertical Sliding Whiteboard - Porcelain**

More writing in less space.



Size (mm)

1200 x 900

• Tested 10,000 times

SMW800

Code

Description

Vertical Sliding Mobile

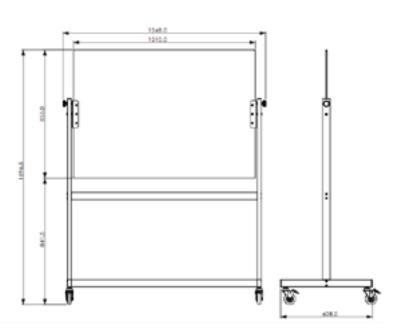
# **SPACE Mobile Glassboard - White or Clear**



#### **Clear Innovation & Communication**



Code	Description	Size (mm)
SCM1290	'Space' Mobile Glassboard - Clear	1210 x 855
SWM1290	'Space' Mobile Glassboard - White Magnetic	1210 x 855





# **Mobile Corporate**









#### **When Performance Really Matters**



Code	Description	Size (mm)
VM1290	Mobile Corporate magnetic whiteboard	1200 x 900
VM1590	Mobile Corporate magnetic whiteboard	1500 x 900
VM1512	Mobile Corporate magnetic whiteboard	1500 x 1200
VM1812	Mobile Corporate magnetic whiteboard	1800 x 1200



Unique locking mechanism



Stylish corporate look



Tubular steel construction



Lockable castors

#### **Mobile Porcelain**









**THE BEST -** Magnetic Porcelain mobile whiteboard with unrivalled surface guarantee of 25 years. Ideal for heavy users.

Code	Description	Size (mm)
VM1290-P	Mobile Porcelain magnetic whiteboard PIVOTING	1200 x 900
VM1212-P	Mobile Porcelain magnetic whiteboard PIVOTING	1200 x 1200
VM1512-P	Mobile Porcelain magnetic whiteboard PIVOTING	1500 x 1200
VM1812-P	Mobile Porcelain magnetic whiteboard PIVOTING	1800 x 1200











# **Mobile Combo**

**UNIQUE -** Whiteboard one side, grey felt board the other. Versatile and practical - ideal solution for primary schools, early education, anywhere you need to hang posters and use a whiteboard. Saves wall space.

Code	Description	Size (mm)
VM1290C	Mobile Combo magnetic whiteboard	1200 x 900
VM1512C	Mobile Combo magnetic whiteboard	1500 x 1200











# **Mobile Chilli**

**GOOD** - Our economy mobile whiteboard that enables you to compete but still offer quality.

- 2 year surface warranty.
- Steel stand with locking castors

Code	Description	Size (mm)
3051.1825	Mobile Chilli whiteboard	1200 x 900
3051.1850	Mobile Chilli whiteboard	1500 x 900
3051.1865	Mobile Chilli whiteboard	1500 x 1200
3051.1875	Mobile Chilli whiteboard	1800 x 900
3051.1885	Mobile Chilli whiteboard	1800 x 1200





#### **Perpetual Planner**






Perpetual yearly planner magnetic whiteboard. Organisation at a glance. Laminated surface with 1 year warranty

Supplied with:

- 12x magnetic 1-31 date strips
- 10x Public holiday magnetic strips
- 2x fine point erasable markers
- Magic Wipe micro fibre cleaning cloth

Code	Description	Size (mm)
VDP001	Perpetual Planner	1200 x 1200
VDP002	Perpetual Planner	1500 x 1200
VDP003	Perpetual Planner	2400 x 1200







#### **School Planner 4 Term or 1 Term**

No school can be with out one. 4 school terms divided into 11 weeks or single school term divided into daily/weekly intervals for quick and easy reference Laminated graphic surface with permanent lines. 3 Sizes available

Supplied with:

- 2 x Finepoint erasable markers
- Magic Wipe cleaning cloth

Code	Description	Size (mm)
VDT100	School Planner 1 term	1200 x 900
VDT001	School Planner 4 term	1200 x 900
VDT002	School Planner 4 term	1500 x 1200
VDT003	School Planner 4 term	2400 x 1200





#### **Staff Status Board**

Ideal for every busy workplace or staff roster system. Available in 3 different sizes.

Supplied with:

- Magnetic marker buttons
- Black adhesive letters/nos
- Bonus black marker
- White magnetic name blocks

Code	Description	Size (mm)
VSB010	Staff Status Board	10 Name Board 317x615
VSB020	Staff Status Board	20 Name Board 527x615
VSB030	Staff Status Board	30 Name Board 737x615



# **Deluxe Perpetual MONTH Planner**





Stylish aluminium frame with rounded corners and hangers supplied. Permanent graphics never rub off - & days a week .. The surface is magnetic and the monthly planner that is perpetual .. so it can be reused every month for specific activities.

Code	Description	Size (mm)
VMP100	Deluxe Perpetual MONTH Planner	1200 x 900



# **Magnetic Glass YEAR Planner**







Executive Year Planner in super clear Starphire magnetic glass finish. Writing is permanent and printed underneath the glass. Surface never stains. Even use permanent markers with no ill effect. 20mm from the wall mounting ... the Magnetic Glass planner simply floats off the wall. A real conversation item .. but with amazing lifetime warranty.

Code	Description	Size (mm)
VGP1290	Magnetic Glass YEAR Planner	1200x900





# **Music Board**







Permanently ruled with 4 music staves. Magnetic porcelain surface can be wall mounted or mobile by using a Mobile Stand

Code	Size (mm)
VMB1212	1200 x 1200
VMB1512	1500 x 1200
VMB1812	1800 x 1200
VMB2412	2400 x 1200

#### **MOBILE Music Board**

One side is Music Board .. other is plain porcelain whiteboard

Code	Size (mm)
VM1812-M	1800 x 1200






Deluxe flipchart stand on single support and castor wheels. Easily manoeuvred around room, lockable wheels and height adjustable.

Extends from 1550 to 1920mm

Code	Description	Size (mm)
VEC002	Flinchart Deluve	-



CodeDescriptionSize (mm)VGF800Magnetic Glass Flipchart960 x 700

# **Flipchart Universal**












**Flipchart Standard** 









Our most popular flipchart tripod stand with magnetic whiteboard surface. Comes with bonus 20 page flip chart pad. Optional carry bag available.

Code	Description	Size (mm)
VFC001	Flipchart Standard	1035 x 670 (board)
VFC008	Carry Bag	









Optional carry bag

#### **Easel**

Portable light weight aluminium tripod easel perfect for supporting board and presentation materials. Height adjustable legs. Easy fold for storage and transport.

- Aluminium Easel lightweight to 1.6mts
- Accepts up to 1200 x 900mm board.
- Includes BONUS carry bag
- Recommended for holding lighter boards only.

Code	Description	Size (mm)
VEA001	Easel	Accepts up to 900 x 900 board



# **Adjustable Easel**

Mobile Easel suitable for larger boards up to 20mm thick . Versatile can be whiteboard or pin board. Adjustable width. Great for schools and conference centres

- Height adjustable and width adjustable as well.
- Any wall mounted board from 1200x900 to 2400x1200mm can be turned it into a Mobile board!
- Any listed board works with the VB0010 up to 20mm thick

Code	Description	Size (mm)
VB0010	Adjustable Easel	Mobile Easel - Adjustable




#### Lectern

Professional and stylish lectern. Comes with detachable LED light (no wires). Locking castors (removable), black powder coated. Bonus white magnetic sheet supplied for logos.

Comes flat packed for easy transport, total weight 17.8Kg

Height is 1205mm. Top shelf 600x400mm

Code	Description
VL0001	Professional style Lectern - black



# **Cabinet Whiteboard Communicate**





Spacesaver whiteboard, hinged doors with double sided whiteboard panels. Magnetic surface on inside, non-magnetic surface on outside. Can also be used for uncovering pre-prepared work, or covering confidential information. Lockable, saves wall space.

Code	Description	Size (mm)
VCAB1290	Cabinet whiteboard	1200x900 Closed, 2400x900 Open













#### **Blackboard Porcelain**

Black board writing surface ideal for education and restaurants. Standard sizes or made to measure.

Code	Description	Size (mm)
VBB9060	Blackboard	900 x 600
VBB1290	Blackboard	1200 x 900
VBB1590	Blackboard	1500 x 900
VBB1812	Blackboard	1800 x 1200
VBB2412	Blackboard	2400 x 1200



Captain's Tours

25% off when you

book 4 or more

White Water Fun

# **Blackboard - Timber A Frame**

A Frame pavement stands. Supplied with 6 black magnets and a FREE pack of 4 Fluoro markers

Code	Description and Sizes (mm)
VAF001	990 x 600 Overall Size A Frame 730 x 530 writing area 2 sided 35 x 18 'mahogany' style timber frame
VBT001	900 x 595 Wall Mounted Blackboard 835 x 530 writing area Portrait or Landscape 35 x 14 'mahogany' style timber frame
EBBP	Pack of 4 Fluro Markers

















#### **Whiteboard Accessories**

#### **Magnetic Eraser**

High quality magnetic eraser - will not scratch w/board surface, made in Japan

Code	Description
VA0002	Magnetic Whiteboard Eraser - Soft Foam



# **Magic Wipe**

Microfibre cleaning cloth - no need for chemicals, reusable - better environment

Code	Description
VA0010	'Magi Wipe Microfibre Cleaning Cloth



#### **Whiteboard Starter Kit**

Contains Cleaning fluid, Magnetsx5, Eraser, 4xmarkers,+ Bonus 5xCleaning Cloths

Code	Description
VA0009	'ClearVision' Whiteboard Starter Kit



# **Cleaning Fluid- Pump Action**

Perfect for heavy duty whiteboard cleaning

Code	Description
VA0012	Whiteboard Cleaning Fluid Pump Pak 250MI



#### **Whiteboard & Glassboard Markers**

#### **Window Markers**

Perfect for BOLD writing on all Glassboards

High contrast on BLACK Glasboards

- pack 4 assorted fluro colours

# **Whiteboard Dry Erase Markers**

Perfect for BOLD writing on all Glassboards

High contrast on BLACK Glasboards

- pack 4 assorted fluro colours

Code	Description
VA0015	Whiteboard Markers - Pack of 4 asstd - Bullet Pt
VA0016	Whiteboard Markers - Pack of 3 asstd - Bullet Pt
EBBP	Fluoro markers for glassboards or windows (pk of 4)



#### **Whiteboard Accessories**

#### **Magnetic Pen Tray**

Strong magnetic pen tray with deep channel. Highly versatile

Place anywhere you like - great for magnetic flip chart boards

	Code	Description
VR	D1890-PL	Magnetic Pen Tray White - 600mm removable



# **Magnetic Flipchart Bar**

Strong magnetic channel - allow you to hang flipchart pads onto any magnetic whiteboard. Suitable for most flipchart pads with holes.

Use with VFP20G - 20 page pad only.

Code	Description
VA0020	Magnetic flipchart bar - 600mm



# **Flipchart Pads**

Flip chart pads - New thicker semi gloss paper to prevent marker ink bleed through. Sheets are perforated at top for easy removal. Will suit most flipcharts.

Minimum buy is a pack of 5. Size: 810 x 580mm

Code		Description	
VFP20G	20 Page - 80gsm		
VFP40G	40 Page - 80gsm		





# **Magnetic Strips & Adhesive Lining Tape**

Code	Description
MAG2	Magnetic Strip - 1000 x 20mm - white Price per Metre
MAG5	Magnetic Strip - 1000 x 50mm - white Price per Metre
MAGA4	Magnetic Sheet - WHITE - A4
VA0007	Lining Tape - Adhesive 1.5mm Black x 13 metre roll
VA0008	Lining Tape - Adhesive 3mm Black x 13 metre roll



# **Super Magnets For Glassboard**

Code	Description
X-MGP3010W	Super Magnets 30mm WHITE 5 Pack



#### **Communicate - Communication Room Dividers**









Large lockable 90mm castors

Supplied with 2 adjustable flipchart hooks & 150mm magnetic pen holder.

Code	Description	Size (mm)
VRD1890	Whiteboard / Charcoal Pinnable	1800 x 900
VRD1890-WW	Double Sided Whiteboard	1800 x 900
VRD1890C	Room Divider - Connector Kit (joins 2 together)	
VRD91-BT	Magnetic Book Shelf (black)	880 length



#### **Element Architectural Mobile Communications**





1800x1200

2000x1200

VGM1812

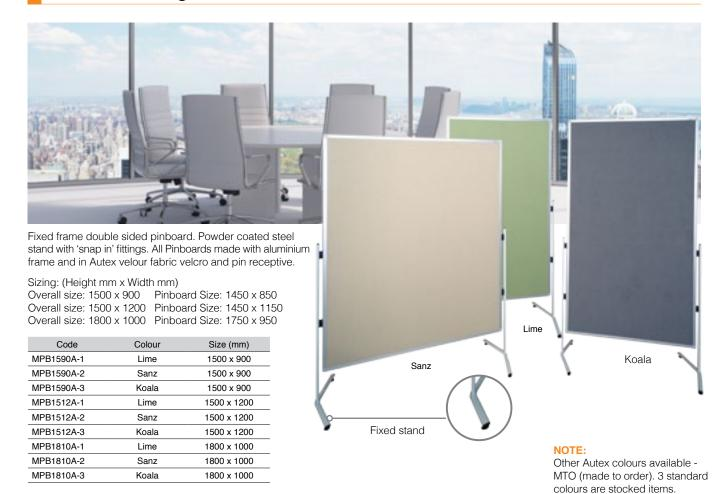
VGM2012

**ELEMENT Mobile Stand.** 

ELEMENT Mobile Stand

\*\* Fittings are front facing (NOT CONCEALED) \*\* Frame is our standard 16x16mm (NOT EDGE)

#### **MODULO 'T' Legs**



#### **MODULO Mobile Pinboard communication**



#### **Modular Wave Screen**

Create stylish privacy in seconds with the new modular screen system. Made from a light bronze tinted ribbed polycarbonate, filtered light is able to past through to brighten work areas but still provides functional privacy.

Join as many straight and curved panels together to create flexible work spaces. These screens allow you to create not only straight and L shape partition but also unique wave, curved and even circular walls and room dividers.

- Screen size (H)1603mm x (W)806mm

Straight

# **Modular Display / Presentation Panels**




Popular folding display system lightweight panels that are PVC framed. Ideal for portable marketing trade shows and training. Middle panel is 900x600mm and the two wings are 600x450mm. Plastic clip attachments allow 3 panels to be connected vertically to become 6 panels. 1 side is blue felt and the reverse is grey felt pinnable and will accept velcro.

Code	Description and Size (mm)	
DP1818	6 Panels 900 x 600 overall 1800 x 1800 header panel included 600 x 250	

Curved

#### **Height Adjustable**



VISIONCHART are pleased to offer our Sit and Stand desk solutions.

This range comprises our Breakroom Meeting Table and Lectern/small desk.

Plus we now introduce our new AIRO height adjustable desks in 1200 and 1500mm sizes.


Everyone these days should be aware of the benefits for having a desk that allows you to both sit and stand. Increased well being through less lower back and neck strain.

Sitting down and feeling tired? Raise the desk and stand which offers increased blood flow and well being. We know it's good for us.

AIRO now allows sit stand desks to be used in more places. No need for electricity. No need for winding handles to crank the desk up or down.

Our new patented (USA, China, Germany, Taiwan, Japan, Australia) AIRO desk is so simple to raise and lower .. and is so quick and light.

#### **Breakroom Table**



Highly versatile and stylish table with all the health benefits of height adjustment from sitting to standing positions.

Unique pneumatic gas lift operation with foot release pedal tested to over 10,000 cycles. Provides excellent stability and study platform. Use it as a meeting table during the day and as a drinks table in evening.

Great to socialise with work colleagues and quick informal stand up meetings

- Table Top 800mm in 18mm white melamine
- Height adjustable from 688 1058mm
- 40mm lockable castors & powder coated ivory steel stand

Code	Description
BRT800	Breakroom Meeting Table - Height Adjustable
BRT200	Height Adjustable mechanism from 670-1040mm H ( No table top)

Please call for quantity buy discounts.



Two tables in one and height adjustable. Lectern and Desk

Unique pneumatic gas lift operation with foot release pedal tested to over 10,000 cycles.

Table top can be tilted to various angle to provide a lectern that can be easily raise or lowered.

With table top flat it provides a perfect small desk for exams, note taking, registration desk or even for eating a meal in front of the TV!

Perfect for schools, educational facilities, conferences meeting rooms and functions

- NEW! design with easy lift capacity
- Table Top section is 650 x 400mm
- Height adjustable from 750-1120mm
- 40mm lockable castors
- Powder coated satin silver steel stand

Code	Size (mm)
BRL100	650 W x 400 D x 750-1120 H

Please call for quantity buy discounts.





# **AIRO - Height Adjustable Desk**





1800 x 800 x 23

Code	Description	Size (mm)	Adjustment (mm)
AIR1200	AIRO - 1200mm Desk with White top and aluminium bull nose fr	ont 1160 x 700	700 - 1130
AIR015	AIRO - 1500mm Desk/Table. No top.	1471 x 700	700 - 1130
AIR018	AIRO - 1800mm Table. No top.	1771 x 700	700 - 1130
TAB150	AIRO - White melamine top. Edge band. Rounded corners	1500 x 700 x 23	

1 Y
-
24

AIRO - White melamine top. Edge band. Rounded corners

TAB180

#### How to Select a Pinboard



A pinboard is a vital component to collect and exchange ideas and thoughts. Wherever people plan, meet and create... simply share your thoughts by pinning your ideas to the wall.

Sometimes in office design, pinboards are almost an afterthought. Pinboards (or noticeboards) are colourful adding a buzz and energy to any meeting space. Plus they reduce harsh acoustic levels in areas where hard surfaces are used.

A single notice board can become cluttered and unused. Don't cram too much information on one board. Use multiple pinboards so your information is easily viewable. You can choose to integrate pinboards with writing boards to create a dramatic and aesthetic communication wall.

Available in either a wrapped frameless finish, standard aluminium frame or EDGE LX7000 architectural.

**CORK:** 100% natural and renewable material that compliments all natural décor

**FELT:** Made from wool dyed fibres which are non woven. A good value pinboard option.

**VELOUR:** Woven polyester fibre made from 60% recycled content. Excellent sound absorption index of 0.4—

which means that 40% of sound is absorbed. Velcro receptive as well.

ACOUSTICA: 100% manufactured from recycled Australian tyres. Excellent sound absorbpion. Easy to clean.

**KROMMENIE:** GECA certified material made from fine crushed cork, resin and linseed oil. Holes are self healing. Bacteriostatic properties makes this ideal for Healthcare uses.

#### **Corporate Cork Boards**





The natural tones of cork suit any office or home décor. 100% natural cork over bioboard provides an environmentally friendly product. Aluminium frame with stylish corners and concealed wall fixings

Code	Description	Size (mm)
VC9060	Cork Board Aluminium Frame	900 x 600
VC9090	Cork Board Aluminium Frame	900 x 900
VC1290	Cork Board Aluminium Frame	1200 x 900
VC1212	Cork Board Aluminium Frame	1200 x 1200
VC1590	Cork Board Aluminium Frame	1500 x 900
VC1512	Cork Board Aluminium Frame	1500 x 1200
VC1812	Cork Board Aluminium Frame	1800 x 1200
VC2412	Cork Board Aluminium Frame	2400 x 1200









# **Corporate Felt Boards** - See online

Quality wool felt over bioboard with aluminium frame. Mounts through the corner with fixtures supplied.

- Standard colours: Royal Blue and Grey, additional felt colours add 30%
- 7 standard sizes for 1 off special sizes go to next largest and add \$20
- For 3 boards or more next largest size price

Code	Description	Size (mm)
VF9060D	Felt Board Royal Blue	900 x 600
VF9060L	Felt Board Grey	900 x 600
VF9090D	Felt Board Royal Blue	900 x 900
VF9090L	Felt Board Grey	900 x 900
VF1290D	Felt Board Royal Blue	1200 x 900
VF1290L	Felt Board Grey	1200 x 900
VF1212D	Felt Board Royal Blue	1200 x 1200
VF1212L	Felt Board Grey	1200 x 1200
VF1590D	Felt Board Royal Blue	1500 x 900
VF1590L	Felt Board Grey	1500 x 900
VF1512D	Felt Board Royal Blue	1500 x 1200
VF1512L	Felt Board Grey	1500 x 1200
VF1890D	Felt Board Royal Blue	1800 x 900
VF1890L	Felt Board Grey	1800 x 900
VF1812D	Felt Board Royal Blue	1800 x 1200
VF1812L	Felt Board Grey	1800 x 1200
VF2412D	Felt Board Royal Blue	2400 x 1200
VF2412L	Felt Board Grey	2400 x 1200



# Juice Boards





Bright colours that visually stimulate and create interest.

Juiceboards are available in 3 colour : Watermelon, Lime and Peach. One size :  $800 \times 600 \text{mm}$ 

Supplied with push pins and shrink wrapped. Quality wool felt surface over Enviro friendly 8mm Bioboard backing. Can be used landscape or Portrait. Mix n Match to create a fun and useful communication wall.

Code	Description	Size (mm)
VJ8060-P	Juice Board Peach	800 x 600
VJ8060-W	Juice Board Watermelon	800 x 600



#### **Smooth Velour Pinboards**







Hi quality smooth VELOUR boards. Low maintenance, ideal for office or classroom. Non allergenic 100% recyclable. Accepts velcro. Supplied with aluminium frame and wall fixtures. Australian Made.

- Can be mounted portrait or landscape.
- Also availble in Frontrunner Ribbed Fabric
- Available in large range of colours

Code	Description	Size (mm)
PRE0425	Smooth Velour Pinboard	900 x 600
PRE0428	Smooth Velour Pinboard	900 x 900
PRE0441	Smooth Velour Pinboard	1200 x 900
PRE0452	Smooth Velour Pinboard	1200 x 1200
PRE0461	Smooth Velour Pinboard	1500 x 900
PRE0460	Smooth Velour Pinboard	1500 x 1200
PRE0469	Smooth Velour Pinboard	1800 x 900
PRE0468	Smooth Velour Pinboard	1800 x 1200
PRE0476	Smooth Velour Pinboard	2400 x 1200
PRE0484	Smooth Velour Pinboard	3000 x 1200



# Smooth Velour Colour Chart Ink Stonewash Atlants Electric Blue Calypso Phantom Blush Cinder Lightsout Bark Sanz Civic Porcelain Myst Silver Koala Charcoal Noir Fawn Avocado Spearmint Sage Jade Lime Wasabi Granny Smith Azure Octane Stately Raspberry Theatre Chilli Blazing Red Vintage Simba Clay Brillant Orange Citrus

# **Smooth Velour Unframed Wrapped Pinboards**









Our highly popular unframed WRAPPED over the edge pin boards. No aluminium frame. Available in smooth velour. Secured to our environmentally friendly 12mm bioboard backing.

- Available in large range of colours
- 9 standard sizes
- Special sizes to order
- Australian Made



Code	Description	Size (mm)
UFF9060	Unframed Wrapped Pinboard	900x600
UFF9090	Unframed Wrapped Pinboard	900x900
UFF1290	Unframed Wrapped Pinboard	1200x900
UFF1212	Unframed Wrapped Pinboard	1200x1200
UFF1590	Unframed Wrapped Pinboard	1500x900
UFF1512	Unframed Wrapped Pinboard	1500x1200
UFF1890	Unframed Wrapped Pinboard	1800x900
UFF1812	Unframed Wrapped Pinboard	1800x1200
UFF2412	Unframed Wrapped Pinboard	2400x1200

#### **Unframed Wrapped Suzette Pinboards**







Suzette is of the most popular fabrics used in work screens, boards and workstations. It is a general commercial grade upholstery fabric available in a huge range of colours.

- Flammability AS1530.3 & AS3837
- Operates to ISO 14001 standard Recycle at end of life
- Australian Made Thickness 12mm

Code	Description	Size (mm)
UFSZ9060	Unframed Wrapped Suzette Pinboard	900x600
UFSZ9090	Unframed Wrapped Suzette Pinboard	900x900
UFSZ1290	Unframed Wrapped Suzette Pinboard	1200x900
UFSZ1590	Unframed Wrapped Suzette Pinboard	1500x900
UFSZ1520	Unframed Wrapped Suzette Pinboard	1500x1200
UFSZ1890	Unframed Wrapped Suzette Pinboard	1800x900
UFSZ1812	Unframed Wrapped Suzette Pinboard	1800x1200
UFSZ2412	Unframed Wrapped Suzette Pinboard	2400x1200





## **Super Tough Pinboards**







Super tough environmentally friendly pinboard.

- Takes any hard use even accepts velcro
- Made from marine carpet that is even scrubbable
- Perfect for schools or industrial locations
- Special sizes can be made to order
- 5 year warranty



Colour is Laurel

Code	Description	Size (mm)
VMC9060	Super Tough Pinboard	900 x 600
VMC1290	Super Tough Pinboard	1200 x 900
VMC1590	Super Tough Pinboard	1500 x 900
VMC1512	Super Tough Pinboard	1500 x 1200
VMC1890	Super Tough Pinboard	1800 x 900
VMC1812	Super Tough Pinboard	1800 x 1200
VMC2412	Super Tough Pinboard	2400 x 1200



## LX7000 'Edge' Architectural Framed Acoustica Pinboards






Unique to Visionchart, Accoustica is made from 100% recycled Australian tyres. Great sound absorption properties, flame resistant.

- 5 Standard sizes
- Colour speckled black
- Green Star certified
- Australian Made





Code	Description	Size (mm)
LX7-1290-AC	Edge LX7000 Acoustica Pinboard	1200 x 900
LX7-1212-AC	Edge LX7000 Acoustica Pinboard	1200 x 1200
LX7-1512-AC	Edge LX7000 Acoustica Pinboard	1500 x 1200
LX7-1812-AC	Edge LX7000 Acoustica Pinboard	1800 x 1200
LX7-2012-S	Edge LX7000 Acoustica Pinboard	2000 x 1200



## **Designer Range - EDGE LX7000 Architectural Pinnable Surface**









A complimentary range of Architectural Pinboards to go with our Architectural Whiteboards see page 8

• 15 Krommenie colours available • LX7000 frame has a depth from wall of 20.7mm

Code	Description	Size (mm)
LX7-9060-K	EDGE LX7000 Pinboards Architectural	900 x 600
LX7-9090-K	EDGE LX7000 Pinboards Architectural	900 x 900
LX7-1290-K	EDGE LX7000 Pinboards Architectural	1200 x 900
LX7-1212-K	EDGE LX7000 Pinboards Architectural	1200 x 1200
LX7-1590-K	EDGE LX7000 Pinboards Architectural	1500 x 900
LX7-1512-K	EDGE LX7000 Pinboards Architectural	1500 x 1200
LX7-1890-K	EDGE LX7000 Pinboards Architectural	1800 x 900
LX7-1812-K	EDGE LX7000 Pinboards Architectural	1800 x 1200
LX7-2012-K	EDGE LX7000 Pinboards Architectural	2000 x 1200
LX7-2112-K	EDGE LX7000 Pinboards Architectural	2100 x 1200
LX7-2412-K	EDGE LX7000 Pinboards Architectural	2400 x 1200
LX7-3012-K	EDGE LX7000 Pinboards Architectural	3000 x 1200
	·	







Kron	nmen	ie Co	lour (	Chart										
												2		
BB2210	BB2211	BB2212	BB2213	BB2214	BB206	BB2209	BB2204	BB2162	BB2182	BB2208	BB2187	BB2166	BB2186	BB2207

## **Standard Aluminium frame - Krommenie Pinboards**



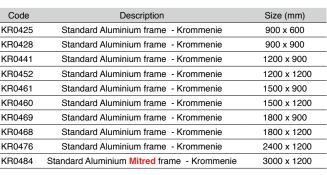



Krommenie pinboards with aluminium frame Rounded corners & concealed fittings Self healing pin holes Krommenie is GECA certified 10 Standard Sizes

15 Krommenie colours available



Code	Description	Size (mm)
KR0425	Standard Aluminium frame - Krommenie	900 x 600
KR0428	Standard Aluminium frame - Krommenie	900 x 900
KR0441	Standard Aluminium frame - Krommenie	1200 x 900
KR0452	Standard Aluminium frame - Krommenie	1200 x 1200
KR0461	Standard Aluminium frame - Krommenie	1500 x 900
KR0460	Standard Aluminium frame - Krommenie	1500 x 1200
KR0469	Standard Aluminium frame - Krommenie	1800 x 900
KR0468	Standard Aluminium frame - Krommenie	1800 x 1200
KR0476	Standard Aluminium frame - Krommenie	2400 x 1200
KR0484	Standard Aluminium Mitred frame - Krommenie	3000 x 1200





#### LX7000 'Edge' Architectural Framed Fabric Pinnable Surface






Visionchart EDGE LX7000 slim frame, fabric pinboard, we recommend pin board material with a strong weave like those used in workstation screens

Standard prices are for:

Suzette - Laine Furnishings Add Code S AUTEX - smooth velour fabric Add Code A RIM Trilogy - Add Code R

Code	Description	Size (mm)
LX7-9060-S	Edge LX7000 Fabric Pinboards	900 x 600
LX7-9090-S	Edge LX7000 Fabric Pinboards	900 x 900
LX7-1290-S	Edge LX7000 Fabric Pinboards	1200 x 900
LX7-1212-S	Edge LX7000 Fabric Pinboards	1200 x 1200
LX7-1590-S	Edge LX7000 Fabric Pinboards	1500 x 900
LX7-1512-S	Edge LX7000 Fabric Pinboards	1500 x 1200
LX7-1890-S	Edge LX7000 Fabric Pinboards	1800 x 900
LX7-1812-S	Edge LX7000 Fabric Pinboards	1800 x 1200
LX7-2012-S	Edge LX7000 Fabric Pinboards	2000 x 1200
LX7-2112-S	Edge LX7000 Fabric Pinboards	2100 x 1200
LX7-2412-S	Edge LX7000 Fabric Pinboards	2400 x 1200
LX7-3012-S	Edge LX7000 Fabric Pinboards	3000 x 1200





## MTO



## LX7000 'Edge' Architectural 'Echopanel' Fabric Pinnable Surface

Echo Panel is a perfect environmentally friendly product for use in Pin Boards, Pinable walls, Acoustic panels, Screens and Workstations

Manufactured from PET using 60% post consumer waste & is 100% recyclable.

Certified by Good Environmental Choice Australia, EchoPanel® can also secure maximum credits as an 'Eco Preferred Content' material under the Green Star rating tool administered by the Green Building Council of Australia

Combined with Visionchart EDGE LX7000 ultra slim frame you have all the benefits of sleek modern frame design, totally hidden wall fixture, ability to coordinate with whiteboards, glassboards or any other communication board.

Code	Description	Size (mm)
LX-9060-E	LX7000 EDGE ECHOPANEL Fabric Pinboard	900 x 600
LX7-1290-E	LX7000 EDGE ECHOPANEL Fabric Pinboard	1200 x 900
LX7-1212-E	LX7000 EDGE ECHOPANEL Fabric Pinboard	1200 x 1200
LX7-1590-E	LX7000 EDGE ECHOPANEL Fabric Pinboard	1500 x 900
LX7-1512-E	LX7000 EDGE ECHOPANEL Fabric Pinboard	1500 x 1200
LX7-1890-E	LX7000 EDGE ECHOPANEL Fabric Pinboard	1800 x 900
LX7-1812-E	LX7000 EDGE ECHOPANEL Fabric Pinboard	1800 x 1200
LX7-2012-E	LX7000 EDGE ECHOPANEL Fabric Pinboard	2000 x 1200
LX7-2112-E	LX7000 EDGE ECHOPANEL Fabric Pinboard	2100 x 1200
LX7-2412-E	LX7000 EDGE ECHOPANEL Fabric Pinboard	2390 x 1200



\*\*\*Echo Panel is available in many colours and patterns. Pricing below is for standard: Grey (442), Black (542) and White (500)

## **'ELEMENT' Architectural Mobile Communication**





For todays open plan and versatile workspace Visionchart's ELEMENT stands are the perfect match for Echo Panels, Whiteboards, Glassboards and all our Communication Board ranges

Reduce noise, add privacy, make it a communication wall - retain open plan and flexible room space with modern design Element Mobile Stand

\*\*Prices below are for Stands . The cost of an L Frame Pinboard or Glassboard needs to be added.

NB: Front fixings are visible



Code	Description	Size (mm)
VGM1290	'ELEMENT' Architectural Mobile Communication	1200 x 1200
VGM1590	'ELEMENT' Architectural Mobile Communication	1500 x 1200
VGM1812	'ELEMENT' Architectural Mobile Communication	1800 x 1200
VGM2012	'ELEMENT' Architectural Mobile Communication	2000 x 1200



<sup>\*\*\*</sup>Echo Panel is a brand of Woven Image.  $2400 \times 1200 \text{mm}$  largest size in these colours. Other colours and patterns please Call Us.

#### PEEL 'N' STICK PINNABLE PANELS



The innovative adhesive backed tiles provide a colourful and practical solution to drab and boring walls, offering you complete design choice whether you're wanting a pin board or a complete acoustic wall solution.

#### **APPLICATIONS**

Residential: kid's bedrooms, home theatres, home offices and rumpus rooms Education: classrooms, libraries, staff rooms, administration blocks, halls and entrance ways Commercial: retail fit outs and offices Use anywhere you need a surface that can reduce reverberated noise and act as a pin board

#### **FEATURES**

Adhesive backed tiles are "hook and loop" friendly and also pin and staple receptive, which helps in eliminating unsightly pin holes in the wall.

#### **DESIGN FREEDOM**

Create a checkerboard effect by choosing just one colour and laying in alternate directions, or mix and match the colours to create almost limitless design options.

#### **EASY INSTALL**

Adhesive backed tiles have a self-adhesive backing -- just peel and stick! Each pack comes complete with easy to follow instructions. Adhesive backed tiles are not suitable for concrete block or other profiled surfaces - for these applications, we recommend the use of standard Tiles in conjunction with a contact adhesive.

#### PRODUCT FORMAT


Tile Size: 600mm x 600mm

Tiles per pack: 6 Coverage: 2.16m


Code	Description	Size (mm)
QSTCIT	Peel 'n' Stick Pinnable Panels - Citrus	600 x 600
QSTNOI	Peel 'n' Stick Pinnable Panels - Noir	600 x 600
QSTATL	Peel 'n' Stick Pinnable Panels - Atlantis	600 x 600
QSTCIV	Peel 'n' Stick Pinnable Panels - Civic	600 x 600
QSTGRA	Peel 'n' Stick Pinnable Panels - Granny Smith	600 x 600
QSTELE	Peel 'n' Stick Pinnable Panels - Electric Blue	600 x 600
QSTBLA	Peel 'n' Stick Pinnable Panels - Blazing Red	600 x 600
QSTSIL	Peel 'n' Stick Pinnable Panels - Silver	600 x 600



Colours are representative only



#### **Audio Visual**



The VISIONCHART range of audio visual technology products empower you to become even more effective.

We are proud to offer the PLUS range of Copyboards in Australia. PLUS invented the Copyboard in Japan, which means outstanding quality and durability. Copyboards offer the ability to write, print and save all your meeting notes. One touch simplicity. The M18S and M18W feature 2 screens ... just press the button and a new screen rolls around .. so you have twice the amount of writing space.

Our Epson projectors offer stunningly bright, crisp and colourful images. They can be table or stand mounted .. or for a professional look .. mounted from the ceiling. Ideal for displaying spreadsheets, presentations and videos.

The ED-575wi projector is wall mounted and offers interactivity. The projector is supplied with CD software and interactive pen, so that you can control your computer from your whiteboard.

(See the VISIONCHART range of Projection Whiteboards on Page 6)

Wherever people meet...you'll find VISIONCHART.

### **Projection Screen Pull Down**

Quality brand pull down projection screen. High definition black borders. Non curl and mildew resistant - screen will remain straight. White all metal housing - brackets included.

Code	Description	Size (mm)
VP1515W	Projection Screen Pull down	1520 x 1520
VP1818W	Projection Screen Pull down	1780 x 1780
VP2121W	Projection Screen Pull down	2130 x 2130
VP2418W	Projection Screen Pull down	2440 x 1850





## **Projection Screen Motorised**

Ceiling or wall mounted motorised projection screens in 3 size configurations. Super quiet electric motor operation. Each screen is supplied with an infared remote control and wall bracket holder

Code	Description	Size (mm)
VP1818M	Projection Screen Motorised	1830 x 1830
VP2020M	Projection Screen Motorised	2000 x 2000
VP2418M	Projection Screen Motorised	2440 x 1830



## **Projection Screen Tripod**

Tripod projection screen with high quality matt white PVC screen. High definition black borders. Non curl and mildew resistant - screen will remain straight. Black tubular screen housing with sturdy black metal stand. Keystone adjustment and easy to use locking brackets.

Code	Description	Size (mm)
VP1515T	Projetcion Screen Tripod	1520 x 1520
VP1818T	Projetcion Screen Tripod	1780 x 1780
VP2418T	Projetcion Screen Tripod	2400 x 1800







## **PLUS Electronic Copy Boards**





#### **Electronic Whiteboard**

- Two screen COLOUR electronic copy board
- One touch COLOUR print
- One touch save to USB
- Simple to use plug and play
- No software to install!
- Made in Japan
- PLUS invented the copyboard

#### Inclusions:

- Ink Jet colour printer supplied
- Wall mount brackets
- \*\* Floor stand optional extra

M-18S         Plus ECB screen         1300 x 910           M-18W         Plus ECB screen         1800 x 910           N20FS         Plus ECB Floor Stand           4/3143         Woll brocket for printer (entional)	Code	Description	Size (mm)
N20FS Plus ECB Floor Stand	M-18S	Plus ECB screen	1300 x 910
	M-18W	Plus ECB screen	1800 x 910
493149 Wall bracket for printer (entional)	N20FS	Plus ECB Floor Stand	
423142 Wall blacket for printer (optional)	423142	Wall bracket for printer (optional)	





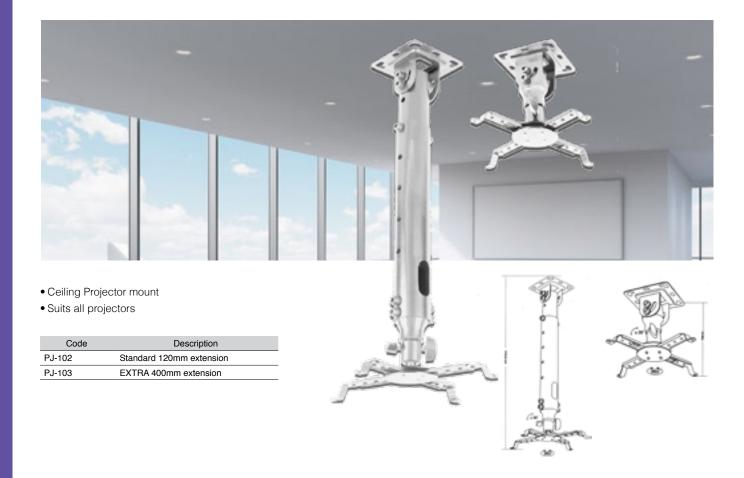


**USB** Compatible

## **Projection Audio Visual Stands**



## **Projectors - Ceiling Mounts**



#### **EPSON Projectors**

#### **EB-X31**

Ideal Meeting Room Projector

- Offers essential business features at a cost-effective price
- Compact design, easy setup and exceptional image quality
- HDMI Connectivity, easy slide keystone correction
- Optional Wireless connection to your laptop and mobile device

Code	Description	
EB-X03	3300 Lumens - XGA resolution	

#### **EB-X36**

Big Performance

- Ensures stunning presentations with vibrant colour and sharp detail
- Easy set up with automatic vertical keystone correction
- HDMI Connectivity delivers digital video and audio with just one cable
- Optional Wireless connection to your laptop, smartphone and tablet

Code	Description
EB-X24	3600 Lumens - XGA resolution



#### **EB-580**

Classroom / Boardroom

- Minimal shadows and glare ideal for use with interactive whiteboards
- Integrated wallmount included with extensive adjustability
- Broad Connectivity HDMI, USB Display, PC Free slideshows, optional wireless
- 16W Built-in Speaker with the power to fill a classroom

Code	Description
EB-580	3200 Lumens - XGA Ultra Short Throw



#### **ELPAP07**

Classroom / Boardroom

- High speed wireless adapter plugs directly into select Epson Projectors
- Allows quick and easy access to LAN or peer to peer networks
- Compatible with PC or Mac
- Able to transmit audio

Code	Description
ELPAP07	Wireless LAN Connector module for Epson Projectors

All projectors supplied with bonus infrared remote control.

Models and specifications can change, please call for latest information.

Price and availablity on application.



Call our Customer Service team for price & availability

## Notice Case 'NEO' - Hinged Door





# European design and modern contoured shape

Satin silver aluminium frame, with grey moulded corners.

Suitable for internal .. and some external applications .. under awning.

The back of the case is sealed with an aluminium sheet as well .. for added protection.

Write on the whiteboard background .. or use magnets to easily secure notices.

- Lockable
- Concealed wall fixtures
- Depth from wall 33mm
- 6 Magnets included

Code	Description	Size (mm)
TX6045	Neo Notice Case - supplied with 1 lock Internal message area is 545 x 395	600 x 450
TX9060	Neo Notice Case - supplied with 2 locks Internal message area is 845 x 545	900 x 600

#### Ask about our Mobile Stand to suit

Code	Description	Size (mm)
CX4004	Double sided 'Snap' A Frame	A1



## **Snap Frames - Single Sided Poster Frames**

Snap frame poster holders avaiable in A4, A3, A2 and A1 sizes. Cases feature strong 25mm alloy frame with rounded light grey moulded corners. Glare free PVC clear front cover lenses helps protects artwork from harsh reflection and general wear. Easy to change inserts and perfect for presenting information with a smart professional look.

- Fantastic for offices to display important information or temporary notices
- Front opening with cover sheet
- Blister wrap package.
- Holes are predrilled.

Code	Description
VQ0004	A4 Size Snap Frame - 360x270mm - 25mm frame
VQ0003	A3 Size Snap Frame - 480x360mm - 25mm frame
VQ0002	A2 Size Snap Frame - 655x480mm - 32mm frame
VQ0001	A1 Size Snap Frame - 900x655mm - 32mm frame
VQ0000	A0 Size Snap Frame - 1250x900mm - 32mm frame











## Sliding Glass Door - Display Case



### Satin silver frame Australian Made

Sliding Door cases feature a 60x32mm aluminium frame

Clear safety glass 6.3mm sliding doors

Easy glide nylon ball bearing track mechanism

Key locking mechanism included

\*\* Sensitive freight charge applies to this item\*\* Note: polycarbonate doors available on request.



Code	Description	Size (mm)
Cork - 6	mm Bulletin Board Cork	
SGCC1	Display Case Sliding Glass Door - Cork	1200 x 900
SGCC2	Display Case Sliding Glass Door - Cork	1500 x 900
SGCC3	Display Case Sliding Glass Door - Cork	1800 x 900
SGCC4	Display Case Sliding Glass Door - Cork	1800 x 1200
SGCC5	Display Case Sliding Glass Door - Cork	2400 x 1200
Felt		
SGCF1	Display Case Sliding Glass Door - Felt	1200 x 900
SGCF2	Display Case Sliding Glass Door - Felt	1500 x 900
SGCF3	Display Case Sliding Glass Door - Felt	1800 x 900
SGCF4	Display Case Sliding Glass Door - Felt	1800 x 1200
SGCF5	Display Case Sliding Glass Door - Felt	2400 x 1200
Black	Royal Blue Grey Green Burgu	indy

Autex - Premium velour (Accepts velcro®)				
SGCFR1	Display Case Sliding Glass Door - Autex	1200 x 900		
SGCFR2	Display Case Sliding Glass Door - Autex	1500 x 900		
SGCFR3	Display Case Sliding Glass Door - Autex	1800 x 900		
SGCFR4 Display Case Sliding Glass Door - Autex 1800 x 1200				
SGCFR5 Display Case Sliding Glass Door - Autex 2400 x 1200				

#### Krommenie - 12 Colours

SGCK1	Display Case Sliding Glass Door - Krommenie	1200 x 900
SGCK2	Display Case Sliding Glass Door - Krommenie	1500 x 900
SGCK3	Display Case Sliding Glass Door - Krommenie	1800 x 900
SGCK4	Display Case Sliding Glass Door - Krommenie	1800 x 1200
SGCK5	Display Case Sliding Glass Door - Krommenie	2400 x 1200











#### **TX Notice Cases - Weather Resistant**



# The ideal information display case for outdoor areas

- Unique water resistant design with internal rubber seal
- No visible hinges internal pivoting design
- Aluminium frame in satin silver finish, 50mm face
- Back board in Bulletin board cork
- Magnetic whiteboard surface can also be supplied. Please add \$40 + gst
- For added integrity the back of each case is laminated

Code	Description	Size (mm)
TX6003	TX Notice Case cork background (4-A4's)	590 x 760
TX6002	TX Notice Case cork background (6-A4's)	590 x 1080
TX6001	TX Notice Case cork background (9-A4's)	820 x 1080
TX6000	TX Notice Case cork background (12-A4's)	1050 x 1080
TX1390	TX Notice Case cork background	1350 x 980



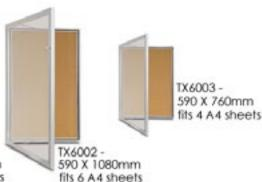














Anti tamper style and lockable



Intermal rubber gasket helps prevent moisture and dust inside cabinet

## **Product Specification Update**

- All TX cases are now supplied with double weatherproofing.
   A black rubber gasket on the board frame and a clear gasket on the door frame. Double protection!
- All cases have a single lock with 2 keys provided.
- All metal stays have now been removed from TX Cases due to OH&S concerns that people were relying on the stays to remain in place on extreme windy days. On windy days we suggest that a 2nd person protects the door from inadvertently closing.
- Cork is a naturally grown substance, 100% environmentally friendly. From time to time minor colour variations will occur in the cork. This is no way voids the warranty or is cause for replacement.

#### **Be Noticed - Hinged Door Notice Cases**



## Suitable for INDOOR use or under a suitable awning

- Silver frame has MITRED corners
- · Black frame has rounded corners.
- · Grey pinnable fabric on all sizes
- Simple installation with reverse mounted aluminium battens
- Strong clear 3mm polycarbonate doors
- 48mm depth from the wall
- Mounting kit supplied
- Lockable security doors

For OUTDOOR cases see our TX range.

Code	Description	Size (mm)
BN-HDC-1290SL	Be Noticed Silver 2 Door	1220 x 915
BN-HDC-1890SL	Be Noticed Silver 3 Door	1830 x 915
BN-HDC-1812SL	Be Noticed Silver 3 Door	1830 x 1220
BN-HDC-1812BL	Be Noticed Black 3 Door	1830 x 1220





Lockable security doors



Silver frame has MITRED corners



Black frame has rounded corners.





## **Be Noticed - Sliding Door Notice Cases**



## Suitable for INDOOR use or under a suitable awning

- Supplied with 3mm safety glass with grooved finger slots for easy opening
- Self fitting lock and key
- Space between background and the glass is 24mm
- Mounting kit supplied
- Glass doors are pre-inserted into the frame .. ready to install
- Simple installation with reverse mounted aluminium battens

For OUTDOOR cases see our TX range.

Code	Size (mm)	Size (mm)
BN-SGC-1290SL	Be Noticed Silver 2 Door - Grey pinnable fabric	1220 x 915
BN-SGC-1590SL	Be Noticed Silver 2 Door - Grey pinnable fabric	1525 x 915
BN-SGC-1290SC	Be Noticed Silver 2 Door - Cork	1220 x 915
BN-SGC-1590BC	Be Noticed Black 2 Door - Cork	1525 x 915
BNSGC1812-SL	Be Noticed Silver 2 Door - Grev pinnable fabric	1800 x 1200

Note: the 1800x1200 case this is a two man

lift and separate delivery charge would apply.



3mm safety glass with grooved finger slots for easy opening



Self fitting lock and key



Grey pinnable fabric





#### **Superior Hospitality Products**



It's so important to get it right...the first time. In today's ultra competitive retail world you have to provide customers and guests, a reason to come into your premises for the first time .. or return. The VISION Guest range provides exceptional quality for all 'front of house' areas.

- · Hotel trolleys are available in 2 styles that suit all hotels up to Five Star.
- Automatic umbrella wrapping machine is essential for workplace safety .. avoids slips on polished hard floor surfaces and dripping water on carpet in corporate offices. Easy to use .. simply insert and wrap.
- Retracta Q and Executive Q stands represent over 30 years of design and supply excellence. Ideal for all areas from government offices through to event promotions and reception areas.
- Australian made grooved felt signage and lettering is simply unequalled when you're trying to display products and pricing. You're in control...change the product .. change the price...done. How easy was that. Crisp, clear and easy to read allowing your customers to make quick and informed decisions.

#### 'Birdcage' Trolley

Professional "Birdcage Porters Trolleys with garment hanging bar. Strong 51mm stainless steel tubing with large 200mm pneumatic wheels. Easy to manoeuvre makes transporting luggage easy even over plush carpets. Base has moulded rubber bump protector. Two models Gold with red carpet base & Silver with grey carpet base.

Overall size 1120x610x1910mm.

Code	Description
VG2101	Brushed stainless steel with 200mm pneumatic wheels
VG2102	Titanium Gold, 200mm wheels and Burgundy carpet
VG2101-M	Brushed Stainless Steel - Marine Grade



## 'Luggage & Garment' Trolley

Sturdy luggage and garment trolley. Made with strong 38mm brushed stainless steel tubing. 200mm pneumatic wheels for easy manoeuvring. Base has black rubberised bumper protector. High sides so luggage will not fall off and garment bar. Suitable for hotels, laundry services, conference centres , event locations.

Overall size 1120 x 610 x 1840mm. 38mm stainless tubing.

Code	Description
VG2103	Brushed stainless steel - 200mm pneumatic wheels



## **Coat Rack**

Modern contemporary design 3 legged coat stand in timber. Functional design with minimal footprint and very stable. No heavy weighted base required. Quick assembly. 1800mm high and less than 3kg in weight so easy to move.

Code	Description
BCH100	Brentwood Coat / Hat Stand 1800mm



#### **Umbrella Wrapping Machine - manual**

The umbrella wrappper is a non electric mobile machine that can be quickly positioned at the entrance of any commercial building entry area with the aim to prevent customers and staff entering the building dripping water from their wet umbrellas. By reducing water droplets on the floor you would be contributing to a safer public environment and potentially saving someone from harm & injury.

When people with wet umbrellas enter your premises, they would be encouraged to use the UMBRELLA STATION by inserting their wet umbrella into the shute. Once inserted, a waterproof polybag is automatically inserted onto the umbrella preventing water from dripping on to the floor as shown.

The polybags are reusable and are generally taken home with the users as it keeps the umbrella dry weather in their vehicle or public transport.

Small footprint only: W300mm x D300mm x H1190mm. wWeighs approximately 18kgs

Simply wheel out on those rainy days and quickly wheel away when the sun comes out. DON'T WAIT FOR A RAINY DAY!

Code	Description
SW-M1B	Automatically wraps wet umbrellas in plastic
SW-M1-01L	2000 Polybags - to suit standard umbrellas





Put wet umbrella straight





#### '3 in 1' Sign Display Stand

- 1 Height adjustable
- 2 Format adjustable (change portrait to landscape)
- 3 Angle adjustable (to 45 degrees)

Stainless steel construction ideal for outdoors

Single sided with a 2mm clear Perspex cover

Simply slide in your printed information Flat packed for easy transportation.

Message area is :50x40cm.

Code	Description
SWP101A	3 in 1 - Sign Display Stand



#### Retracta Q - Barrier Pole

Rectractable belt stanchion with 2 metre long belt available in Black, Blue ,Red or Green. Polished stainless steel pole 1030mm in height. Weight base 8kg for stability with fitted rubberised rim to protect against floor damage or slipping. Poster holders also available to attach to top of pole.

Code	Description
VQ2442B	Chrome pole & Black belt - 2 mts
VQ2442D	Chrome pole & Blue belt - 2 mts
VQ2442G	Chrome pole & Green belt - 2 mts
VQ2442R	Chrome pole & Red belt - 2 mts



<sup>\*\*</sup> Phone for quantity order discounts \*\*

#### 'Little Buddy' Q

#### Our best value and most popular Q stand!

Our "Little Buudy" Q barier rope pole is built tough. Almost impossible to tip over.

Made with brushed stainless steel, more durable than chrome as it is more resistant to rust. The brush finish also hides any scratches. The head of the pole queue has 4 eyelets to which multiple ropes can be attached at various angles. Stainless steel pole is 38mm in diameter and 840mm in height. Base is 300mm in diameter and 7kg in weight.

Code	Description
VQ2244	Lil Buddy Q stand - pole and base with top ring



#### **Executive Q**

#### Impressive 5 Star design

Executive Q Stand barrier pole with classic design. Made from hi quality polished stainless steel it is more resistant to rust than chrome. Designed for use with our Q-Barrier rope. Perfect for crowd direction control situations and forming queues Weighted stanchion base ensures stability. Multiple ropes can be attached at various angles providing flexible direction control.

Available in Polished stainless steel or Gold titanium finish.

Code	Description
VQ2221	Polished Stainless - Executive Q Stand (1)
VQ2221G	Gold Titanium - Executive Q Stand (1)



## **Barrier Ropes**

Braided barrier rope with silver snap end clasp mechanism. The rope barriers are used in restaurants, exhibition halls, cinemas, bars and clubs. The ropes are available in black, blue and red colours and lengths of 1, 1.5 and 2 metres. Ideally used with Vision Q stanchions. Spare ropes and snap ends available.

Code	Description
ROPEC1	BLACK Braided Rope with <b>Chrome</b> Snap Ends 1.5mts
ROPEC2	RED Braided Rope with <b>Chrome</b> Snap Ends 1.5mts
ROPEC3	BLUE Braided Rope with <b>Chrome</b> Snap Ends 1.5mts
ROPEB1	BLACK Braided Rope with <b>Brass</b> Snap Ends 1.5mts
ROPEB2	RED Braided Rope with <b>Brass</b> Snap Ends 1.5mts
ROPEB3	BLUE Braided Rope with <b>Brass</b> Snap Ends 1.5mts

Velour barrier rope with silver snap end clasp mechanism. The rope barriers are used in restaurants , exhibition halls, cinemas , bars and clubs. Colour Dark Red.

Code	Description	
VQ2321	Dark Red - Velour Rope - 1.5mts - Chrome ends	
VQ2321B	Black - Velour Rope - 1.5mts - Chrome ends	



#### **Executive Letterboard**

# The #1 choice for easy to read changeable information systems!

All 'Executive' signs feature a grooved felt background at 6.35mm spacing (1/4").

Plastic letters simply slide into these grooves to create a professional looking ... changeable sign.

Felt colours include (all same price):

- Burgundy,
- Emerald Green
- Royal Blue
- Grev
- Black
- Brown

Code	Description
EXLB4530	450 x 300
EXLB6045	600 x 450
EXLB7560	750 x 600
EXLB9060	900 x 600
EXLB9075	900 x 750
EXLB1275	1200 x 750
EXLB1290	1200 x 900
EXLB1212	1200 x 1200
EXLB1590	1500 x 900
EXLB1812	1800 x 1200
EXLB2012	2000 x 1200
EXLB2412	2400 x 1200







## **Executive Insert Signs (No Frame)**

#### The No 1 range in Australia!

Executive Inserts.
A grooved felt background only.
No frame.

Code	Description
EXINSERT	Can be made to any size up to 2400x1200mm

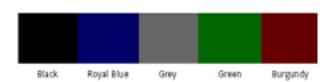
Thickness is approx 16mm. Grooves are at 6.35mm spacing.

Please specify format : Landscape or Portrait

Colours

Black, Burgundy, Royal, Emerald, Grey & Brown.

Made to order. Non retunable. Minimum charge \$60 + gst applies





#### **Executive Letters & Numbers**

Injection moulded characters to fit grooved felt sign systems.

Code	Description
Letters	
EXLPW2	15mm White Letter Pack
EXLPW3	19mm White Letter Pack
EXLPW4	28mm White Letter Pack
EXLPG2	15mm Gold Letter Pack
EXLPG2	15mm Gold Letter Pack
EXLPG3	19mm Gold Letter Pack
EXLPG4	28mm Gold Letter Pack
EXLPS2	15mm Silver Letter Pack
EXLPS3	19mm Silver Letter Pack
EXLPS4	28mm Silver Letter Pack
Numbers	
EXNPW2	15mm White Number Pack
EXNPW3	19mm White Number Pack
EXNPW4	28mm White Number Pack
EXNPG2	15mm Gold Number Pack
EXNPG3	19mm Gold Number Pack
EXNPG4	28mm Gold Number Pack
EXNPS2	15mm Silver Number Pack
EXNPS3	19mm Silver Number Pack
EXNPS4	28mm Silver Number Pack
EXLLW	Loose - White Letters & Numbers Each
EXLLG	Loose - Gold Letters & Numbers Each
EXLLS	Loose - Silver Letters & Numbers Each
EXECFLAG	A set of International Flags (for Exchange Rates)
СВ	Compartment Box - for letters & numbers
	·



15mm	Letters	236
15mm	Numbers	270
19mm	Letters	186
19mm	Numbers	220
28mm	Letters	146
28mm	Numbers	154.

(The above quantities include special characters, inc commas etc). Loose characters only available in small quantities (10 or so less).







- Should there be an unreasonable time delay due to any of the above Visionchart reserve the right to raise an additional charge
- The installation of the board(s) is warranted against defects for a period of 90 days. Please notify us for any loose fittings or irregularities. Calls after this time will incur a call out inspection fee and/or a re-installation fee.

Person completing the form: :	Signature:	

#### **Terms and Conditions**

**Returns/Credits**: All returns to Visionchart must first be authorised. Please phone us to obtain a Return Authorisation Number (RAN).

If you have incorrectly ordered the goods (standard stocked items) a RAN must also be obtained and a 15% restocking fee will apply and any original freight charges will remain and not be credited (if they applied on the invoice).

Note that no return or credit will be given for 'made to order' goods (which includes special sizes, fabrics, frames, sliding door cases, hinged door cases etc and PLUS electronic whiteboards or Epson projectors). IMPORTANT: If the goods are deemed to be defective, you must notify Visionchart within 7 days.

The purchaser has unreservedly agreed to accept the goods unless a claim is made within that 7 day period. No claim for transport damage if goods have been delivered then onforwarded. No replacement or credit for items if installed by a 3rd party and a damage claim arises, including dents or scratches to the frame or surface.

#### Delivery / Freight :

Your consignment must be checked upon arrival for correctness, quality and any signs of package abuse. Please note that if the outside of a package or parcel looks damaged, sign but state 'damaged' on the delivery paperwork as an added safeguard. Alternatively refuse the goods stating damaged on the carriers paperwork.

This is necessary due to the short period of time within which we have to claim against national carriers for damage in transit, therefore, your co-operation is in the very best interests of all. Remember, once you sign for the goods, it is a binding legal agreement that the goods have been received in good condition. We have no recourse to the transport company for damages once the goods have been signed for.

In the event of goods damaged in transit, Visionchart philosophy is to operate a rapid replacement policy. However, we will request from you a 'Damage Assesment' form where you will be asked if you wish to keep the damaged goods (if minor damage) at a discount. We may also request an emailed image from you to verify as well. We will not enter into any claim for damages once the goods have been moved or on-forwarded from your warehouse.

Large boards / Glassboard. Our OH&S rules state we must provide a safe workspace for delivery & installation and so with large boards it is at our discretion whether to provide a '2 man delivery'. A large standard board can be defined as being more than 2000x1200mm and a large glassboard more than 1800x1200mm. If so, extra delivery charges will be quoted to you.

Postage: For small items such as lettering and whiteboard accessories we may choose to send via Express Post. We do not send orders via "standard" post due to no tracking on this method. Whenever postage applies there will be an invoiced postage amount. Postage charges are \$15 +gst for small packages and \$20 + gst for larger packages (these charges are at our discretion & judgement).

**Accounts**: Visionchart retains title to all supplied items until paid for in full. If the customer is in default of payment Visionchart is entitled

to uplift any goods supplied. Any goods supplied to a third party also remains Visionchart property until paid for in full. We reserve the right to decline delivery if your account is 60 days or older. Any orders you have with Visionchart may be placed on a 'hold' if your account is aged more than 60 days. We will endeavour to advise you of this when placing the order but we will not be held liable for any delays based on your non payment.


Any payments via Visa or Mastercard attract a 1.5% surcharge and Amex is 2% (subject to changes applied by banks). To remain active, an account must have had at least 1 transaction within the last 6 months. If no trading activity has been recorded in this time the account may be placed on a credit card or 'COD' basis, until a trading history is re-established.

**Liability:** As usage of our products is outside our control, no warranties are offered or implied (other than those covered by legislation) - than to replace products which are found to be faulty with respect to workmanship and/or materials.

Visionchart accepts no responsibility for direct, indirect or consequential loss/damage of any kind resulting from the use or inability to use any of it's products. The purchaser shall at all times ensure that each product is fit for the use to which it is to be put and the actual conditions of use are suitable. Incorrect use of any product (eg cleaning of whiteboards with abrasive materials etc .. will void any claim or warranty). The whiteboard warranty applies to the writing surface only. It does not cover misuse (deliberate or unintentional) which includes inappropriate cleaning methods, incorrect installation methods, dents, scratches or what we feel is inappropriate use. Ghosting on the whiteboard surface is not cause for a warranty claim as it is considered a possible 'normal' occurrence in commercial magnetic whiteboards. No responsibility is accepted for loss arising from an inability or delay in supply. Visionchart reserves the right to alter product specification at any time without notice. The contents of this catalogue are protected by copyright. No part of this catalogue may be reproduced, transmitted or stored in any form without the written permission from Visionchart P/L. Visionchart is not liable to be held responsible for any economic loss caused by changes to product specifications or pricing.

All images remain the property of Visionchart.

The contents of this pricelist are commercial in nature. Do not distribute this pricelist outside of your own organisation.



Notes



# IMAGINE



INSPIRE



**COLLABORATE** 



CREATE



COMMUNICATE



INCITE



THINK

COMMUNICATION
CATALOGUE
VERSION 8